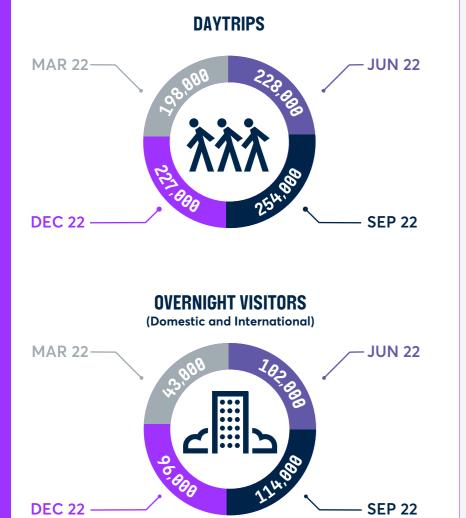
PARRAMATTA ECONOMIC INSIGHTS – **DECEMBER QUARTER 2022**




Gross Regional Product (market prices plus indirect taxes) in the December 2022 guarter was estimated at \$7.163M, up \$15.2M (0.2%) from the September 2022 quarter. The four quarter GRP to December 2022 was \$28,591M. The quarter total for local jobs was 7.8% higher than that experienced in the same guarter the year before. The value of building approvals in the December 2022 quarter was estimated at \$467.6M, up \$163M (53.6%) from the September 2022 guarter. The main driver was the change in value of Residential Approvals (\$102.1M). The four-quarter average to December 2022 was \$469.5M. The overall guarter total was 21.2% higher than that experienced in the same quarter the year before.

VISITATION TO THE CITY OF PARRAMATTA



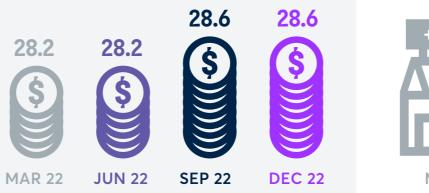
JOBS ACTIVITY DEC 2022 ('000)

Estimated average number of jobs in the City of Parramatta.



GROSS REGIONAL PRODUCT DEC 2022 (\$B - FOUR QUARTER SUM)

NEW GST-REGISTERED BUSINESSES IN THE CITY OF PARRAMATTA



-1010 **MAR 22**

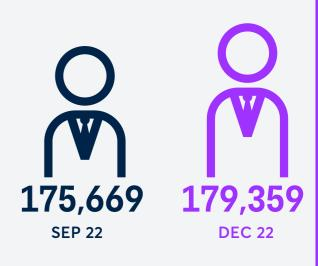


BUILDING APPROVALS VALUE 2022 (\$'000)

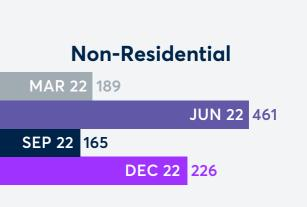


Jobs Activity 2021 ('000): Prepared by .id Source: ABR, 2020. Gross Regional Product 2021 (\$B – four quarter sum): Prepared by .id; GRP market prices with indirect taxes Source: NIEIR, 2020. New GST-registered businesses in the City of Parramatta: Prepared by .id Source: ABR, 2020, unpublished. Visitation to the City of Parramatta Sources: Prepared by .id Source: TRA, 2020, unpublished. Value of Building Approvals 2021 (\$M): Prepared by .id Source: ABS Cat 8731.0

PARRAMATTA







atparramatta.com